DATASHEET





5 GHz airMAX® ac Radio BaseStation with airPrism® Active RF Filtering Technology

Model: RP-5AC-Gen2

5 GHz Wide Band Operating Frequency

Custom Ubiquiti® airMAX ac Processor

Dedicated Wi-Fi Radio for Management



Overview

Ubiquiti Networks has designed airMAX ac radios with high performance and ease of installation in mind. The Rocket®Prism 5AC Gen 2 features both airMAX ac and airPrism technologies for maximum wireless performance in high-density areas.

Pair the Rocket Prism 5AC Gen 2 with airMAX ac antennas for optimal performance:

- PtP backhaul RocketDish™ ac Antenna
- PtMP links airMAX ac Sector

Worldwide 5 GHz Coverage

Deploy the Rocket Prism 5AC Gen 2 anywhere in the world. It delivers complete coverage of the 5 GHz spectrum with a single radio. The Rocket Prism 5AC Gen 2 allows for flexibility in configuring channel bandwidths (subject to local country regulations).

Software

airOS°8

airOS® 8 is the revolutionary operating system for Ubiquiti® airMAX ac products.

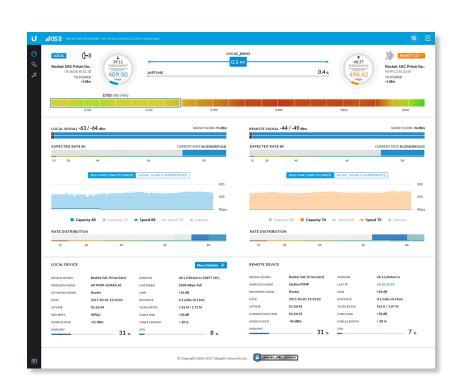
Powerful Wireless Features

- Access Point PtMP airMAX Mixed Mode
- airMAX ac Protocol Support
- Long-Range Point-to-Point (PtP) Link Mode
- · Selectable Channel Width
 - PtP: 10/20/30/40/50/60/80 MHz
 - PtMP: 10/20/30/40 MHz
- · Automatic Channel Selection
- Transmit Power Control: Automatic/Manual
- Automatic Distance Selection (ACK Timing)
- Strongest WPA2 Security

Usability Enhancements

- airMagic® Channel Selection Tool
- Redesigned User Interface
- Dynamic Configuration Changes
- Instant Input Validation
- HTML5 Technology
- · Optimization for Mobile Devices
- Detailed Device Statistics
- Comprehensive Array of Diagnostic Tools, including RF Diagnostics and airView® Spectrum Analyzer

Application Example RocketDish ac with Rocket Prism 5AC Gen 2 Point-to-Point (PtP) Backhaul Link RocketDish ac with ISP Internet Rocket Prism 5AC Gen 2 Backbone Network airMAX ac Sector with Rocket Prism 5AC Gen 2 Point-to-MultiPoint (PtMP) airMAX Links Corporate Building Residence Internet Cafe Small Business Outdoor Hotspot



Advanced RF Analytics

airMAX ac devices feature a multi-radio architecture to power a revolutionary RF analytics engine.

An independent processor on the PCBA powers a second, dedicated radio, which persistently analyzes the full 5 GHz spectrum and every received symbol to provide you with the most advanced RF analytics in the industry.

Data from the spectrum analysis and RF performance monitoring is displayed on the *Main* tab and airView Spectrum Analyzer.

Real-Time Reporting

airOS 8 displays the following RF information:

- Persistent RF Error Vector Magnitude (EVM) constellation diagrams
- Signal, Noise, and Interference (SNI) diagrams
- Carrier to Interference-plus-Noise Ratio (CINR) histograms

Spectral Analysis

airView allows you to identify noise signatures and plan your networks to minimize noise interference. airView performs the following functions:

- Constantly monitors environmental noise
- Collects energy data points in real-time spectral views
- Helps optimize channel selection, network design, and wireless performance

airView runs in the background without disabling the wireless link, so there is no disruption to the network.

In airView, there are three spectral views, each of which represents different data.

- Waterfall Aggregate energy collected for each frequency
- Waveform Aggregate energy collected
- Ambient Noise Level Background noise energy shown as a function of frequency

airView provides powerful spectrum analyzer functionality, eliminating the need to rent or purchase additional equipment for conducting site surveys.

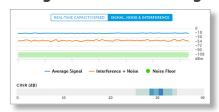
Multi-Radio Architecture



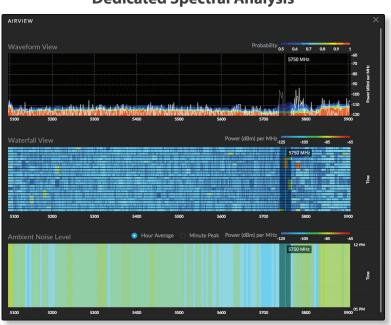
Constellation Diagram

LOCAL CINR POWER		Rocket Prism 5AC GEN2							REMOTE			Rocket Prism 5AC GEN2					
		26 dB						CINR POWER			26 dB						
		-31 dBm					-33 dBm										
a	-st	elt.	ja.	à	de	de	db.	-Alle	sá.	-10	de	vill.	à	20-	400		
ë.	38	41	9	N.	30-	nje	4	36'	4	ŵ	#	ðí:	,qt	-N.	46		
ĝ	Ψ	ψŧ	46	ij.	de	ŵ	*	18.	*	極	Ψ	'n,	ŵ	¥	ф		
ķ	÷	jk.	βg	ŵ	ą.	16	4	-ili:	ú	ŵ,	ψ	é	íè	œ.	#		
gr	M	4	声	抻	舻	长	雅	'a,	₩	10,	ġ	ñ	慎	徳	6-		
ŧ	49	46	46	Ķ	雪	*		孙	φ,	á	瞑	46	18.	÷jó	185		
ŧ	18"	4:	ξę	塘	#	帧	4	16.	¥	184	悦	枚	桦	gc	唬		
χŧ	de	ģ.	16	198	46	All.	18	46	161	喜	-16	'n,	16.	-19	Ŕ		

SNI Diagram and CINR Histogram



Dedicated Spectral Analysis



Technology

airMAX ac

Unlike standard Wi-Fi protocol, Ubiquiti's Time Division Multiple Access (TDMA) airMAX ac protocol allows each client to send and receive data using pre-designated time slots scheduled by an intelligent AP controller.

This time slot method eliminates hidden node collisions and maximizes airtime efficiency, so airMAX ac technology provides performance improvements in latency, noise immunity, scalability, and throughput compared to other outdoor systems in its class.

Intelligent QoS Priority assigned to voice/video for seamless streaming.

Scalability High capacity and scalability.

Long Distance Capable of high-speed, carrier-class links.

Superior Performance

The next-generation airMAX ac technology boosts the advantages of our proprietary TDMA protocol.

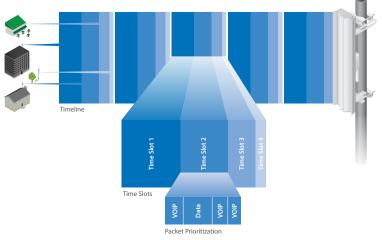
Ubiquiti's airMAX engine with custom IC dramatically improves TDMA latency and network scalability. The custom silicon provides hardware acceleration capabilities to the airMAX scheduler, to support the high data rates and dense modulation used in airMAX ac technology.

Throughput Breakthrough

airMAX ac supports high data rates, which require dense modulation: 256QAM – a significant increase from 64QAM, which is used in airMAX.

With their use of proprietary airMAX ac technology, airMAX ac products supports up to 500+ Mbps* (maximum 80 MHz channel width) real TCP/IP throughput – up to triple the throughput of standard airMAX products.

airMAX ac TDMA Technology

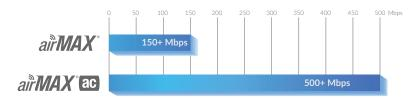


Up to 100 airMAX ac stations can be connected to an airMAX ac Sector; four airMAX ac stations are shown to illustrate the general concept.

airMAX ac Network Scalability



Superior Throughput Performance



Up to 330+ Mbps (maximum 40 MHz channel width) for PtMP links.

Technology

air PRISM

To enhance airMAX ac performance, Ubiquiti Networks introduces our patented airPrism technology, which is featured on the Rocket Prism 5AC Gen 2, model RP-5AC-Gen2.

Improves SNR

High data rates require a high Signal-to-Noise Ratio (SNR), which is challenging to achieve, especially in noisy, high-density areas.

Integrated into Ubiquiti's custom silicon, airPrism technology creates a high SNR by isolating signals within the operating channel and rejecting interference using specialized circuitry, the High-Selectivity Receiver (HSR).

Removes Interference

Depending on the product model and operating mode, available channel widths may include 10, 20, 30, 40, 50, 60, and/or 80 MHz.

Theoretically APs operate on different channels; however, because of the wider channel bandwidths, there can be overlap in spectrum usage.

airPrism technology removes up to an additional 30+ dB of adjacent channel interference through the active filtering design, so an airMAX ac AP with airPrism technology can provide significantly greater performance than a typical AP.

Facilitates AP Co-Location


Co-location is vital in many scenarios. For example, a WISP may have limited tower space, so it must co-locate all APs within that allotted footprint. Shielding and other means can lessen interference but may be impractical.

By deploying airMAX ac APs with airPrism technology, you can co-locate APs and enhance the overall performance of your wireless network.

Number of APs	Channel Width
4	80 MHz*
8	40 MHz
16	20 MHz

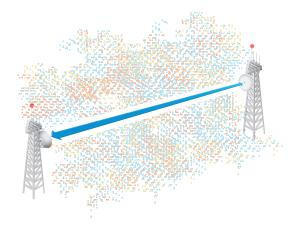
^{*} PtP only

Active Radio Frequency Filtering



What the Radio Sees

Improved Latency and Noise Immunity



UMobile App

The RocketPrism 5AC Gen 2 integrates a separate Wi-Fi radio for fast and easy setup using your mobile device.

Accessing airOS via Wi-Fi

The U®Mobile App provides instant accessibility to the airOS configuration interface and can be downloaded from the App Store (iOS) or Google Play™ (Android). UMobile allows you to set up, configure, and manage the Rocket Prism 5AC Gen 2 and offers various configuration options once you're connected or logged in.



The Rocket Prism 5AC Gen 2 is designed to deliver maximum spectral efficiency and up to 500+ Mbps Real TCP/IP throughput.

Features

5 GHz Frequency Band With plenty of available spectrum, this unlicensed band works well for long-distance links. The Rocket Prism 5AC Gen 2 features full-band 5 GHz coverage and maximizes output power for the US market, meeting strict OOBE requirements.

airView Use the real-time spectrum analyzer so you can identify noise signatures and design your wireless links to minimize noise interference.

High Performance To take full advantage of its design and capabilities, deploy the Rocket Prism 5AC Gen 2 for PtP or PtMP links in high RF noise environments.

airPrism Sector Antenna You can mount three Rocket Prism 5AC Gen 2 radios on the airPrism 5 GHz 3x30° HD Sector Antenna, model AP-5AC-90-HD, for PtMP links. Each Rocket radio corresponds with a specific 30° beamwidth and independently transmits and receives.

Dedicated Management Radio Access the airOS configuration interface instantly through the UMobile app to set up and manage your Rocket 5AC Prism Gen 2.

Robust Die Cast Aluminum Casing Helps protect the Rocket Prism 5AC Gen 2 against electromagnetic interference.

GPS for Superior Co-Location Performance Precise GPS frame synchronization enable co-located Rocket Prism 5AC Gen 2 radios to transmit and receive data without interfering with each other, allowing for better frequency reuse and increased network stability.

Improved Surge Protection The Rocket Prism 5AC Gen 2 utilizes the latest ESD protection to help protect against power surges.

Gigabit Ethernet Delivers high throughput over its wired connection.

Plug and Play Every airMAX antenna has a built-in Rocket mount, so no tools are needed to install the Rocket Prism 5AC Gen 2. (airMAX ac antennas are recommended for optimal performance.)





Specifications


		RP-5AC-Ge	en2					
Dimensions					88 x 40 x 230 r	nm (3.47 x 1.58 x 9.06")		
Weight						400 g (14.11 oz)		
Operating Frequency	Worldwide	Worldwide USA: U-NII-1 USA: U-N		III-2A	USA: U-NII-2C	USA: U-NII-3		
	2412 - 2462 5150 - 5875 MHz	5150 - 5250 MHz	5250 - 535	0 MHz	5470 - 5725 MHz	5725 - 5850 MHz		
Networking Interface					(1) 10/1	100/1000 Ethernet Port		
RF Connectors	(2) RP-SMA (Waterproof), (1) GPS* (Waterproof)							
LEDs					(4) Signal Strei	ngth, GPS*, Power, LAN		
Enclosure					Die-Cast Aluminum with	White Powder Coating		
Max. Power Consumption						9.5W		
Power Supply					24V, 0.5A Gigabit I	PoE Adapter (Included)		
Power Method					Passive PoE ((Pairs 4, 5+; 7, 8 Return)		
Processor Specs						Atheros MIPS 74Kc		
Memory						128 MB DDR2 SDRAM		
Supported Voltage Range						18-26VDC		
Signal Strength LEDs				Software-	Adjustable to Correspond	l to Custom RSSI Levels		
Channel Sizes		PtP Mode		PtMP Mode				
	10/20/3	30/40/50/60/80 MHz		10/20/30/40 MHz				
ESD/EMP Protection	± 24 kV Contact / Air for Etherne							
Operating Temperature					-40	to 80° C (-40 to 176° F)		
Operating Humidity					5 t	o 95% Noncondensing		
RoHS Compliance						Yes		
Shock and Vibration						ETSI300-019-1.4		
Modes						Access Point, Station		
Services		Web Serve	er, SNMP, SSH Se	rver, Telne	t , Ping Watchdog, DHCP,	NAT, Bridging, Routing		
Utilities		Antenna /	Alignment Tool,	, Discovery	Utility, Site Survey, Ping,	Traceroute, Speed Test		
Distance Adjustment					Dynamic	Ack and Ackless Mode		
Power Adjustment					Softwa	are Adjustable UI or CLI		
Security						WPA2 AES Only		
QoS		Supports Pack	et Level Classifi	cation WN	IM and User Customer Le	vel: High/Medium/Low		
Statistical Reporting	Up Time, Packet Errors, Data Rates, Wireless Distance, Ethe							
Other				Rer	note Reset Support, Softv VLAN Support, 2	vare Enabled/Disabled, 56QAM, GPS*, TX Filter		
Ubiquiti Specific Features		30/5	50/60 MHz Char		AX ac Mode, Traffic Shapi Protocol, Frequency Ban			
Certifications						CE, FCC, IC		

^{*} Reserved for future use

		RP-	-5AC-Gen2 Ou	tput Power: 28	dBm					
	TX Power Spec	ifications		RX Power Specifications						
Modulation	Data Rate	Avg. TX	Tolerance	Modulation	Data Rate	Sensitivity	Tolerance			
	1x BPSK (½)	28 dBm	± 2 dB		1x BPSK (½)	-96 dBm	± 2 dB			
	2x QPSK (1/2)	28 dBm	± 2 dB		2x QPSK (1/2)	-95 dBm	± 2 dB			
	2x QPSK (3/4)	28 dBm	± 2 dB	airMAX ac	2x QPSK (3/4)	-92 dBm	± 2 dB			
ас	4x 16QAM (½)	28 dBm	± 2 dB		4x 16QAM (½)	-90 dBm	± 2 dB			
	4x 16QAM (¾)	28 dBm	± 2 dB		4x 16QAM (¾)	-86 dBm	± 2 dB			
airMAX	6x 64QAM (¾)	28 dBm	± 2 dB		6x 64QAM (¾)	-83 dBm	± 2 dB			
a.	6x 64QAM (¾)	27 dBm	± 2 dB	<u>.</u>	6x 64QAM (¾)	-77 dBm	± 2 dB			
	6x 64QAM (5%)	26 dBm	± 2 dB		6x 64QAM (5%)	-74 dBm	± 2 dB			
	8x 256QAM (3/4)	24 dBm	± 2 dB		8x 256QAM (¾)	-69 dBm	± 2 dB			
	8x 256QAM (%)	22 dBm	± 2 dB		8x 256QAM (%)	-65 dBm	± 2 dB			

Plug and Play Integration

Rocket radios and airMAX antennas have been designed to seamlessly work together. Every airMAX antenna has a built-in Rocket mount, so installation requires no special tools.





www.ubnt.com